International Conference on Non-Electric Applications of Nuclear Power: Seawater Desalination, Hydrogen Production and other Industrial Applications 16 – 19 April 2007, Oarai, Japan

FEASIBILITY STUDY ON DEPLOYMENT OF THE FIRST UNIT OF RUTA-70 REACTOR IN OBNINSK: DISTRICT HEATING, TECHNOLOGICAL, AND MEDICAL APPLICATIONS

Yu.S. Cherepnin, A.A. Romenkov, F.Ye. Yermoshin Research and Development Institute of Power Engineering, Moscow, Russia V.M. Poplavskiy, Yu.D. Baranaev, V.A. Sozonyuk State Scientific Center of the Russian Federation – Institute of Physics and Power Engineering, Obninsk, Russia

Contents

The paper presents a feasibility study on deployment of the first-of-kind RUTA-70 heat supply facility in Obninsk and prospects of various nuclear medical and technological applications of the reactor:

Introduction
I. Major technical data and design features
of the reactor
II. Using low-grade thermal energy generated by the
reactor for district heating
III. Using the reactor as a neutron source to implement
various nuclear technologies
IV. Using the reactor for desalination of seawater
Conclusions

Introduction (1)

The current experience shows that there are no technical obstacles for the use of nuclear reactor heat both in domestic district heating systems and in industrial processes

Domestic district heating has a long history and proven experience in practical operation of nuclear facilities of various types

Nowadays, nuclear reactors in the world generate less than 1% of the heat used for district heating and in industrial processes while the share of nuclear power plants in electricity production worldwide being 15%

Introduction (2)

Increasing Interest in utilization of nuclear energy for district heating in resent years in Russia:

- continuos increasing of domestic gas price
- difficulties and/or very high cost of fossil fuel supply to some remotely isolated areas of the country
 - country-wide reform in the municipal sector

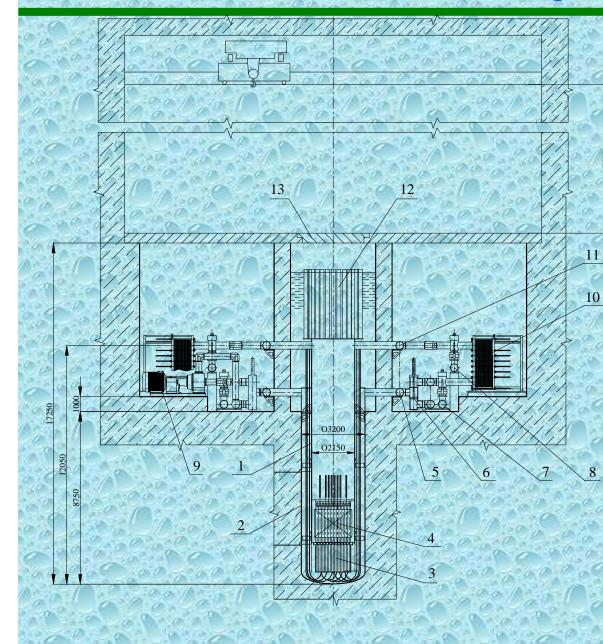
Dedicated nuclear heating plant with pool-type reactor producing low potential heat RUTA – Thermal Reactor Unite with Atmospheric pressure

Introduction (3)

R&D at various design stages are carried out for RUTA reactors with thermal power ranged from 10 to 70 MWt

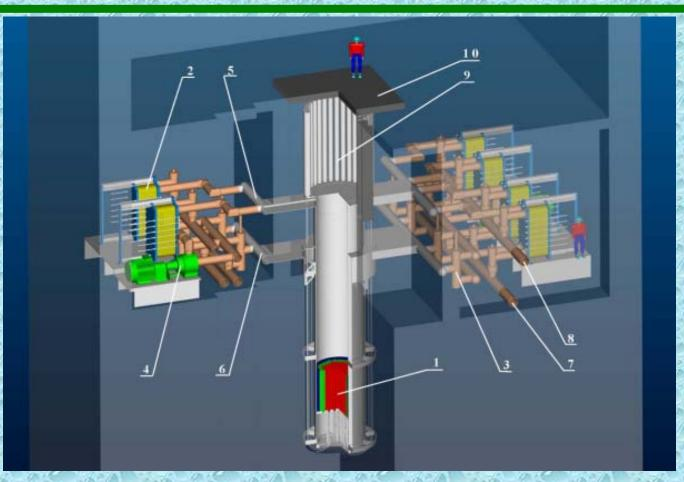
Practical implementation plan construction of the fist demonstration nuclear heating plant with RUTA-70 in Obninsk on the site of the IPPE

The FS was prepared by Rosatom Institutes NIKIET (General and Reactor Designer) AEP (Architect-Engineering) IPPE (Research Supervisor)



RUTA-70

- 1 riser shroud,
- 2 poll metallic liner
- 3 core supporting plate
- with control rod lead tubes,
- 4 reactor core
- 5 plenum
- 6 check valve
- 7 secondary water inlet
- 8 secondary water outlet,
- 9 primary pump
- 10 primary HX
- 11 upper header
- 12 control rod drives
- 13 isolation plate



RUTA-70 reactor facility

1 – Core 2 – Primary heat exchanger 3 – Check valve 4 – Pump 5 – Primary circuit distributing header 6 – Primary circuit collecting header 7 – Secondary circuit supply pipeline 8 – Secondary circuit discharge pipeline 9 – SCS drives 10 – Upper plate

Basic technical characteristics of RUTA-70

Maximum reactor thermal power (Nnom), MWt	70
Core dimensions (diameter/height), м	1,42/1,4
Nuclear fuel type	cermet (0.6 UO ₂ + 0.4 Al alloy)
Fuel enrichment, % of ²³⁵ U	4.2
Fuel campaign, eff. days	2 332
Refueling interval at CF=0.7, years	2000 3 Ch 10
Portion of refueled assemblies	1/3
Pool water volume, m ³	250
Primary coolant circulation mode - at (30 – 100)% N _{nom} - at (0 – 30)% N _{nom}	forced natural
Primary coolant - temperature (core inlet/outlet), °C - pressure in core inlet, MPa	75 / 101 0,27
Intermediate HX temperature (inlet/outlet), °C Pressure, MPa	68 / 95 0,39
Main HX temperature (inlet/outlet), °C Pressure, MPa	60 / 90 0,95

Generic advantages of the technology important for heating reactor:

- Principal design simplicity resulting in low construction and operation cost
- High level of safety based on design features, inherent safety characteristics, and reliance on natural laws and forces to provide reactor protection:
 - Atmospheric pressure of primary circuit (no pressurization)
 - High heat capacity of reactor pool water
 - Negative reactivity feedback
 - Low fuel temperature and low value of core power density (30-40 MWt/m³)
 - Core cooling in coolant natural circulation mode at normal operation (up to $\approx 30\% N_{nom}$) and under emergency conditions

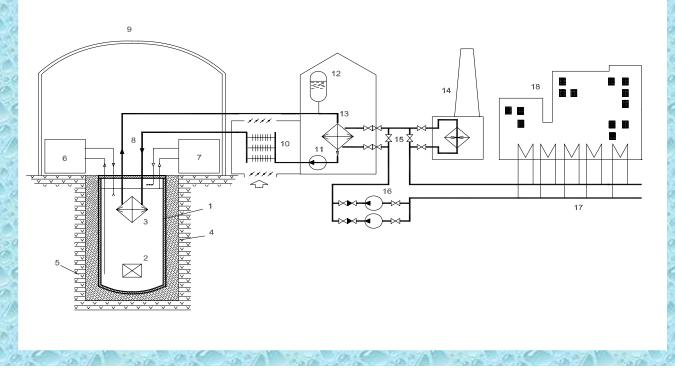
- Three circuit heat transmission arrangement with two pressure barriers (double pressure reversal): $p_1 < p_2 < p_3$

II. RUTA-70 use for district heating

The key feature of pool-type reactors is low temperature of the system water

- It defines the following operation approach:
 - RUTA covers the base segment of the heat load

 Non-nuclear heat source is used for peak load and as a backup



II. RUTA-70 use for district heating

• In a district heating systems with the maximum required temperature exceeding the available level temperature, system water should be heated by peak water heaters. In this case the capacity factor of the nuclear power source can be 0.6 - 0.8

 In some cases RUTA can ensure full heat supply over the year. But capacity factor is very low (0.3 - 0.4).
 So, in these cases it is also preferable to use the RUTA facilities in the base segment of the heat load jointly with peak non-nuclear heat generators

Taking into account interests of various scientific institutes located in Obninsk-city, important factor favouring the implementation of the RUTA project is provision for multipurpose application of reactor:

 production of a broad range of radioisotopes for medical and industrial purposes

 neutron and transmutation doping of silicon monocrystals for the needs of microelectronics

creation of neutron beams for neutron therapy

 irradiation of thin polymer films for production of track membranes

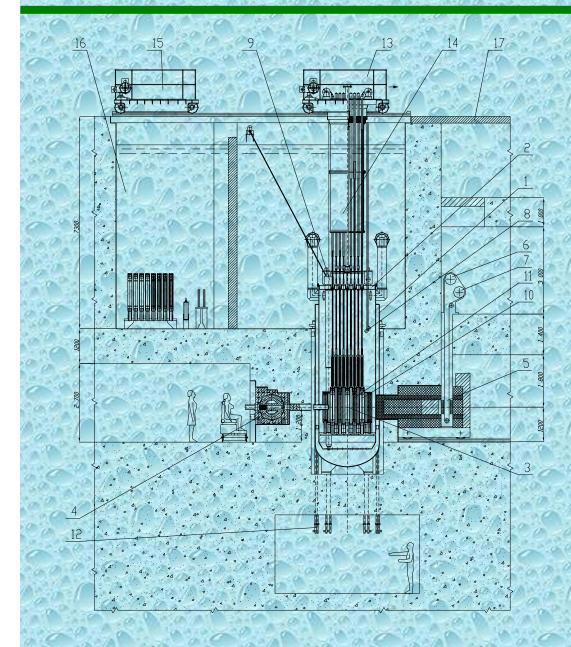
neutron activation analysis

The following irradiation devices are feasible:

- irradiation channels in the reflector:
 - 8 channels for production of radioisotopes
 - 2 channels for neutron and transmutation doping of silicon

-2 pneumatic rabbit system channels for neutron activation analysis

- medical irradiation neutron beams:
 - -1 for fast-neutron therapy (FNT)
 - -1 for neutron-capture therapy (NCT)
- channel for irradiation of the polymer film used to produce track membranes



1 - reactor vessel; 2 - cover; 3 - core; 4 - FNT channel; 5 - film irradiation devices; 6 – fresh film cartridge; 7 – irradiated film cartridge 8 -TV camera; 9 – silicon nuclear doping channel; 10 - power density monitoring sensor; 11-SCS cluster; 12 - IC channel; 13 - SCS drive area; 14 – drive area trunk; 15 – handling trolley; 16 – cooling pool; 17 – upper ceiling.

Irradiation devices at the RUTA reactor

Neutron fluxes at the core center and at locations of irradiation channels and devices for the beginning (b) and the end (e) of the RI, 10¹³/(cm²·s)

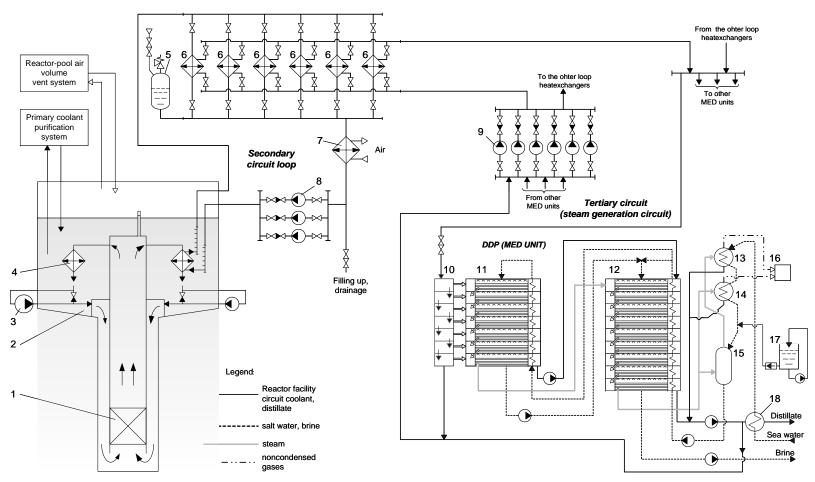
Energy of neutrons in group	Central FA		First row of the reflector (radioisotope production channel)		Silicon doping channel		FNT channel		NCT channel		Graphite column for TM (layer in the water downcomer region)	
	b	е	b	е	b	е	b	е	b	е	b	е
φ _f (0.1-10 MeV)	12.1	7.6	1.0?2.6	1.4?2.1	0.13	0.16	1.3	1.5	0.83	1.0	0,012	0,011
φ _{at} (1 eV – 100 keV)	5.8	3.7	1.1?2.4	1.3?1.9	0.11	0.13	1.2	1.4	0.76	0.89	0,036	0,037
φ _t (less than 1 eV)	3.8	2.6	7.0?9.6	6.0?6.5	1.8	2.3	4.6	5.4	2.8	2.9	1,28	1,38

VI. Evaluation of technical and economic characteristics of NEDC

Sensitivity analysis for technical and economic characteristics of NEDC on RUTA-70 were carried out using DEEP-3

For coupling to MED: variables "maximum brine temperature" and site specific parameter "required water plant capacity"

Objects of analysis: "maximal achievable water plant capacity" and "product water cost"



Flow Diagram of Desalination Complex with RUTA Reactor:

1 – core; 2 – reactor pool; 3 – primary circulation pump; 4 – primary heat exchanger; 5 – secondary pressurizer; 6 –2/3 circuits heat exchanger; 7 – heat exchanger of the emergency air cooling down system; 8 – secondary circulation pump; 9 – tertiary circulation pump; 10 – self-evaporator; 11,12 – units of evaporating stages of DDP (BT1 and BT2); 13 – deaerator flash steam condenser; 14 – last stage flash steam condenser; 15 – deaerator; 16 – water-ejection unit; 17 – descaler dosing system; 18 – distillate cooler

VI. Evaluation of technical and economic characteristics of NEDC

Design configuration TDS=35 000 ppm,					
Tmb, °C	90	85	80	75	70
Max WPC, m3/d	40 000	37 000	34 000	30 000	25 000
Water cost, \$/m3	0,93	0,97	1,02	1,09	1,21

Conclusions (1)

1. Thanks to technical characteristics of reactor design and low coolant parameters, the RUTA-70 features high reliability and high level of safety. This allows deployment of NHPs in the immediate vicinity to heat consumers. The design simplicity of the reactor ensures acceptable economic with relatively low capital costs contributing to reducing the cost of thermal energy.

2. Developing and introducing innovative nuclear technologies to ensure medical and industrial applications of RUTA reactors may be promising in Obninsk and at other deployment sites. Cities relating to nuclear power in Russian as well as territories of scientific centers are most attractive sites for such applications.

Conclusions (2)

3. Sensitivity study for design configuration of NEDP RUTA-70 + MED

with variation of "maximum brine temperature" results in water cost in the range from 0.93 to 1.21 \$/m3 and maximum achievable production capacity of about 40 000 m³/d.

